

# **Lithium Deep Cycle Battery**



# DEL-LFP12V200BT



#### **General Features**

ELiVATE Lithium batteries stand out as the pinnacle of cuttingedge energy storage solutions, offering unparalleled advantages making them the best choice for a multitude of applications.

#### **Benefits**

- Lithium ion phosphate (LiFePO4) chemistry, renown for its inherent stability and resistance to thermal events.
- Exceptional lifespan enabling an increased number of charge/discharge cycles without significant degradation.
- High energy density to pack more power, ensuring extended runtime for various devices and applications.
- Around 50% lighter than the lead-acid replacement.
- Rapid charging capabilities make them ideal for fast paced lifestyles and reduced downtime.
- Environmentally friendly chemistry aligns with sustainable values, making them the ethical choice.
- Low self discharge rate ensures consistence performance of extended periods of stage.
- Internal Battery Management System to ensure the cells remains protected and balanced.
- Bluetooth enabled to allow all the information you need at your fingertips.
- Certified and tested to international standards UN38.3, UL1642 + more.



#### Applications

- Caravan
- Boating
- 4WD and leisure
- Solar
- Backup power
- **Electric vehicles**

# **Electrical Specifications**

Nominal Voltage	12.8V	
Nominal Capacity	200Ah (C5)	
Nominal Energy	2560Wh	
Internal Impedance	e ≤ 25mΩ	
Carias / Darallal Madulas 46.9.4D		

Series / Parallel Modules - 4S & 4P

# Mechanical Specifications

Dimensions (L x W x H) ± 3mm 483mm x 170mm x 235mm

Weight 21.8kg

Terminal Type M8 threaded hole

Case Material ABS

Cell Type/Chemistry Cylindrical - LiFePO4

## Charge Specifications

Recommended Charge Voltage 14.4±0.15V

Charge Algorithm LiFePO4 Lithium

Recommended Charge Current ≤ 100A

### Discharge Specifications

#### Normal Current ≤ 100A

Maximum Continuous Discharge Current 120A (≤20min) Standard Cutoff Voltage 10V

### Temperature Specifications

Charge Temperature 0C – 45C

Discharge Temperature -20C - 60C

Storage Temperature 0C – 40C

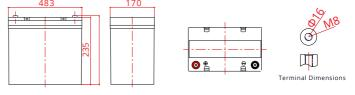
Optimal Storage Temperature 15C – 25C

#### Bluetooth Specifications

iPhone App Store

Android Google Play Store

#### Dimension: 483(L)×170(W) ×235(H) Unit: mm



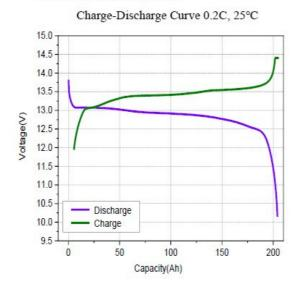
For warranty terms & conditons, visit www.deltecbatteries.com.au

PERFORMANCE WHEN IT COUNTS

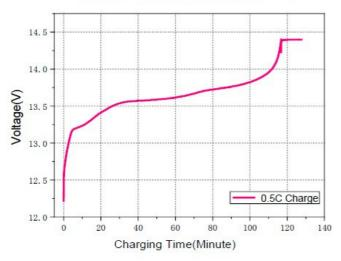


Lithium Deep Cycle Battery POWERED BY DELTEC\*

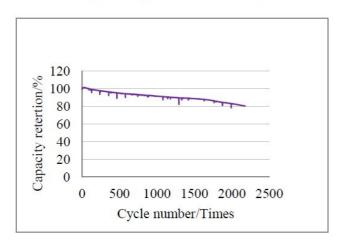
1.2 Characteristics Curve



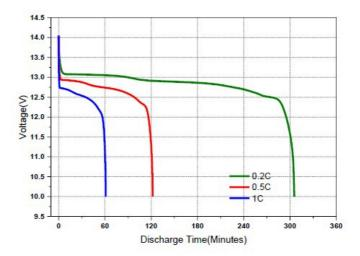
#### Voltage & Charging Time Curve, 0.5C, 25°C

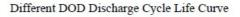


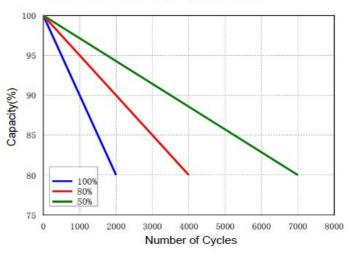
Cycles & Capacity Retention Rate, 0.2C



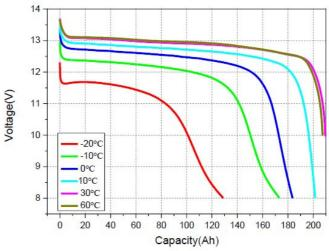
Different Rate Discharge Time& Voltage Curve, 25°C







Discharge Curves at Different Temperature



For warranty terms & conditions, visit **www.deltecbatteries.com.au** 

**PERFORMANCE WHEN IT COUNTS**